
Proven Methods to Dominate the Pentatonic Scale on Your Guitar Solos

Unlock Endless Possibilities and Elevate Your Guitar Playing

The pentatonic scale is a foundational element in the arsenal of any aspiring guitarist. Its simplicity and versatility make it a cornerstone for creating dynamic and expressive solos that captivate audiences.



Pentatonic Dominance: Proven Methods to Dominate the Pentatonic Scale & Your Guitar Solos by Norbert Niemann

****	•	5 out of 5
Language	;	English
File size	;	2960 KB
Screen Reader	:	Supported
Print length	;	305 pages
Lending	:	Enabled

DOWNLOAD E-BOOK

In this comprehensive article, we will delve into the intricacies of the pentatonic scale, providing you with a comprehensive understanding of its construction, techniques, and applications. Whether you are a beginner looking to expand your musical horizons or an experienced guitarist seeking to enhance your soloing abilities, this guide will empower you with the knowledge and skills to elevate your guitar playing to new heights.

Understanding the Pentatonic Scale

The pentatonic scale consists of five notes per octave, forming a distinct and recognizable melody. It is commonly used in blues, rock, and jazz music, adding a unique and expressive touch to guitar solos.

There are several different pentatonic scales, each with its own unique character. The most common types include:

- Major pentatonic scale: Provides a bright and uplifting sound
- Minor pentatonic scale: Conveys a darker and more haunting atmosphere
- Blues pentatonic scale: Adds additional "blue" notes for a soulful and expressive tone

Each pentatonic scale can be played in any key, allowing you to explore a wide range of musical possibilities.

Pentatonic Scale Construction

The pentatonic scale is constructed using a specific pattern of whole and half steps. The major pentatonic scale, for example, follows this pattern:

Using the key of C as an example, the major pentatonic scale would consist of the following notes: C - D - E - G - A

By understanding the scale construction, you can easily find pentatonic scales in any key, unlocking a vast array of melodic options.

Essential Techniques for Pentatonic Scale Domination

Once you have mastered the construction of the pentatonic scale, it's time to explore the techniques that will elevate your solos to the next level. Here are some essential techniques to master:

- String skipping: Playing notes on non-adjacent strings creates a more complex and dynamic sound
- Hammer-ons and pull-offs: Sliding your fingers between frets without picking produces a smooth and legato sound
- Bending: Adjusting the pitch of a note by pushing or pulling the string adds expressive depth to your playing
- Vibrato: Oscillating your finger on the string creates a rich and vibrant sound

By incorporating these techniques into your pentatonic scale solos, you will add depth, interest, and emotional resonance to your playing.

Pentatonic Scale Applications in Guitar Solos

The pentatonic scale provides endless possibilities for creating captivating guitar solos. Here are some common applications:


- Over blues progressions: The pentatonic scale is a staple in blues music, providing a soulful and expressive sound
- In rock solos: Pentatonic scales can add energy and intensity to rock solos, creating memorable and exciting melodies
- As a starting point for improvisation: The simplicity of the pentatonic scale makes it an ideal foundation for exploring new ideas and improvising solos

Tips for Mastering the Pentatonic Scale

To truly master the pentatonic scale, consistent practice and dedication are key. Here are some tips to help you achieve your goals:

- Practice regularly: The more you practice, the more comfortable and proficient you will become with the scale
- Play in different keys: Expand your musical horizons by playing pentatonic scales in various keys
- **Experiment with techniques:** Incorporate string skipping, hammerons, and bending into your solos to add variety and interest
- Listen to great guitarists: Pay attention to how professional guitarists use the pentatonic scale in their solos, and try to emulate their techniques

Embracing the power of the pentatonic scale will unlock a world of musical possibilities for your guitar playing. By understanding its construction, mastering essential techniques, and exploring its applications, you will gain the confidence and skills to create captivating and memorable guitar solos. Remember, practice is the key to mastering the pentatonic scale, so pick up your guitar and start practicing today!




Pentatonic Dominance: Proven Methods to Dominate the Pentatonic Scale & Your Guitar Solos by Norbert Niemann





Collection Of Handcrafted Plants For The Blackest Of Thumbs

Do you have a black thumb? Don't worry, you're not alone. Millions of people around the world struggle to keep plants alive. But that doesn't mean you...



Classic Racing Mystery From The King Of Crime

Agatha Christie, the undisputed Queen of Crime, has crafted yet another captivating tale of murder, mystery, and intrigue in her latest novel, The...